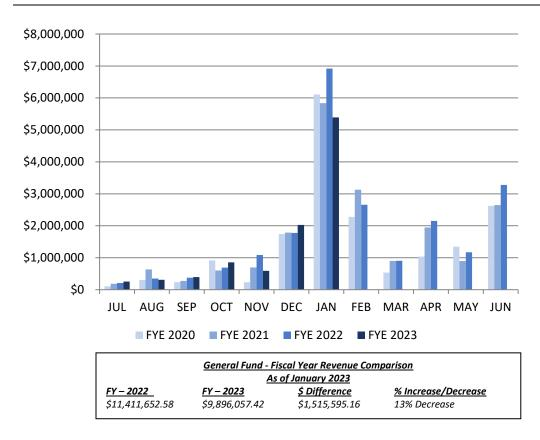


MONTHLY FINANCIAL UPDATE - January 2023

GENERAL FUND - OVERVIEW OF REVENUE

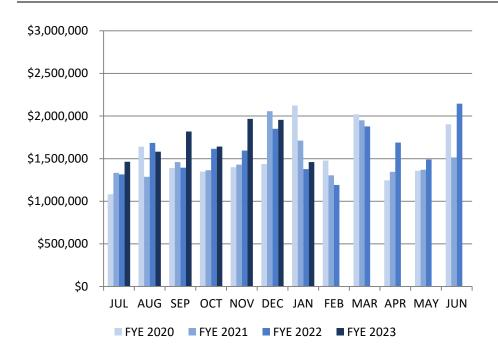


2022	Revenue	2023	Revenue
JUL	\$211,193.39	JUL	\$255,034.15
AUG	\$351,888.16	AUG	\$328,540.23
SEP	\$375,939.44	SEP	\$392,396.09
OCT	\$692,168.03	ОСТ	\$857,732.78
NOV	\$1,084,201.27	NOV	\$592,287.57
DEC	\$1,776,673.63	DEC	\$2,027,064.25
JAN	\$6,919,588.66	JAN	\$5,390,622.55
FEB	\$2,666,226.76	FEB	
MAR	\$904,584.86	MAR	
APR	\$2,149,493.80	APR	
MAY	\$1,172,728.76	MAY	
JUN	\$3,277,056.82	JUN	
Year to Date Other Financing Sources	\$700,260.85	Year to Date Other Financing Sources	\$52,379.80
YTD Revenue*	\$22,282,004.43	YTD Revenue*	\$9,896,057.42
% of BUDGET	110%		44%
BUDGET	\$19,561,265.00	BUDGET	\$21,200,964.00
Budgeted Other Financing Sources	\$784,056.00	Other Financing Sources	\$1,137,005.00
TOTAL	\$20,345,321.00	TOTAL	\$22,337.969.00

^{*}YTD Revenue includes other financing sources (Proceeds disposal of assets/Insurance Proceeds/Transfers from Special Revenue)
Other Financing Sources:

Year-to-Date Other Financing Sources:	<u>\$52,379.80</u>
Transfer from PW Enterprise Fund	\$ 0.00
Insurance Proceeds	\$ 2,914.80
Proceeds on Disposals Capital Assets	\$49,465.00

GENERAL FUND - OVERVIEW OF EXPENDITURES



2022	Expenditures	2023	Expenditures
JUL	\$1,314,397.13	JUL	\$1,289,881.77
AUG	\$1,684,809.07	AUG	\$1,582,620.61
SEP	\$1,393,370.11	SEP	\$1,817,859.46
OCT	\$1,614,995.41	ОСТ	\$1,641,005.50
NOV	\$1,595,685.75	NOV	\$1,954,832.14
DEC	\$1,850,459.73	DEC	\$1,955,773.48
JAN	\$1,377,865.20	JAN	\$1,459,214.84
FEB	\$1,191,227.02	FEB	
MAR	\$1,878,636.01	MAR	
APR	\$1,689,603.76	APR	
MAY	\$1,490,303.24	MAY	
JUN	\$2,145,491.63	JUN	
YTD	\$19,226,844.06	YTD	\$11,701,187.80
% of BUDGET	95%	% of BUDGET	52%
BUDGET	\$20,345,321.00	BUDGET	\$22,337,969.00

General Fund - Fiscal Year Expense Comparison							
	As of January 2023						
FY – 202 FY – 2023 \$ Difference % Increase/Decrease							
\$10,831,582.40	\$11,701,187.80	\$869,605.40	7% Increase				

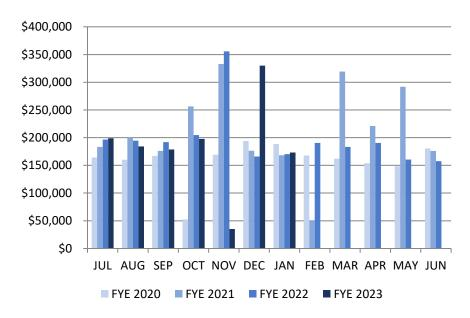
Cash on Hand as of January 31, 2023: \$17,519,379.05

GENERAL FUND - OVERVIEW OF DEBT

GENERAL OBLICATION BONDS	Maturity Date	Original Amount	Remaining Balance (Principal)	Payments Already Made in FYE 2023	Amount Still Due in FYE 2023 (Principal & Interest)
2019 G.O. Bond	4/1/2026	\$772,000	\$451,000.00	\$0.00	\$118,817.00
INSTALLMENT PURCHASE REVENUE BONDS	Maturity Date	Original Amount	Remaining Balance (Principal)	Payments Already Made in FYE 2023	Amount Still Due in FYE 2023 (Principal & Interest)
2021 IPRB	6/30/2042	\$11,300,000.00	\$11,300,000.00	\$207,496.88	\$592,503.12

2021 IPRB Details	Beginning Balance	Debt Service Payments (Monthly Installment)	Principal/Interest/Construction (Made by US Bank on behalf of City)	Ending Balance
US Bank – Project Fund	\$12,037,398.96		(\$26,694.00) DP3 (\$760.00) ColeJenest and Stone \$10,043.67 Interest \$33,774.70 – (Loss)/Gain on investment	\$12,053,763.33

SEWER FUND - OVERVIEW OF REVENUE[†]



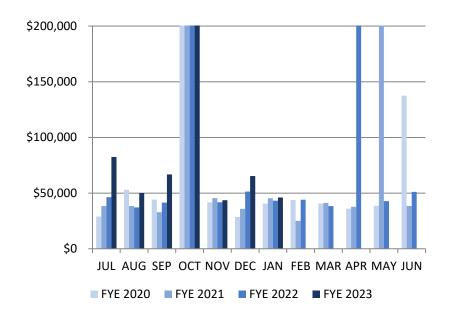
2022	Revenue	2023	Revenue
JUL	\$196,557.98	JUL	\$198,793.41
AUG	\$194,555.97	AUG	\$184,016.63
SEP	\$191,890.84	SEP	\$178,594.97
OCT	\$204,670.79	OCT	\$197,643.63
NOV	\$355,574.79	NOV	\$35,289.35*
DEC	\$165,850.50	DEC	\$330,057.34
JAN	\$170,334.61	JAN	\$173,065.25
FEB	\$190,619.53	FEB	
MAR	\$183,374.59	MAR	
APR	\$190,400.43	APR	
MAY	\$160,477.76	MAY	
JUN	\$157,981.34	JUN	
YTD	\$2,362,289.13	YTD	\$1,297,460.58
% of BUDGET	108%	% of BUDGET	59%
BUDGET	\$2,187,000.00	BUDGET	\$2,215,000.00

[†] Excludes donated sewer infrastructure

Sewer Fund - Fiscal Year Revenue Comparison							
	As of January 2023						
FY - 2022	FY – 2022 FY – 2023 \$ Difference % Increase/Decrease						
\$1,479,428.25	\$1,297,460.58	\$181,967.67	12% Decrease				

^{*}November revenues were not received until December from Greenville Water

SEWER FUND - OVERVIEW OF EXPENDITURES[‡]



2022	Expenditures	2023	Expenditures
JUL	\$46,266.91	JUL	\$79,199.33
AUG	\$37,094.52	AUG	\$50,138.97
SEP	\$41,519.93	SEP	\$66,756.56
OCT	\$211,333.82	OCT	\$211,326.04
NOV	\$41,692.54	NOV	\$43,454.90
DEC	\$51,380.84	DEC	\$65,257.17
JAN	\$43,168.15	JAN	\$46,010.90
FEB	\$44,093.02	FEB	
MAR	\$38,284.75	MAR	
APR	\$212,747.17	APR	
MAY	\$42,696.88	MAY	
JUN	\$51,130.30	JUN	
YTD	\$861,408.83	YTD	\$562,143.87
% of BUDGET	79%	% of BUDGET	49%
BUDGET	\$1,086,740.00	BUDGET	\$1,402,496.00

ASSETS*
FYE 2023 EQUIPMENT PURCHASES (YTD): \$0.00
FYE 2023 VEHICLE PURCHASES (YTD): \$0.00

Cash on Hand as of January 31, 2023: \$5,966,415.82

Sewer Fund - Fiscal Year Expense Comparison						
	As of January 2023					
<u>FY – 2022</u>	<u>FY – 2023</u>	\$ Difference	Increase/Decrease			
\$472,456.71	\$562,143.87	\$89,687.16	16% Increase			

SEWER FUND - OVERVIEW OF LIABILITIES

LIABILITIES*

REVENUE BOND*	Maturity Date	Original Amount	Remaining Balance (Principal)	Payments Already Made in FYE 2023	Amount Still Due in FYE 2023 (Principal & Interest)
2016 Revenue Bond	4/1/2037	\$10,270,000.00	\$8,370,000.00	\$0.00	\$745,212.50

2016 Sewer Revenue Bond Details	Beginning Balance	Debt Service Payments (Monthly Installment)	Principal/Interest/Construction (Made by US Bank on behalf of City)	Ending Balance
US Bank – Debt Service Fund	\$396,315.66	\$62,101.04	\$1,082.29 - Interest	\$459,498.99

[‡] Excludes depreciation expenses* Not included in expenditure report

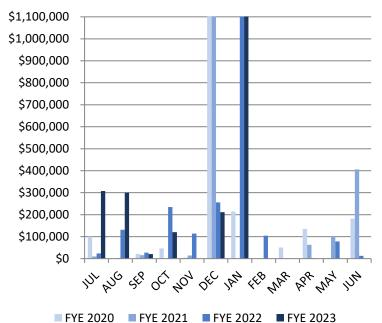
SPECIAL REVENUE FUND - OVERVIEW OF REVENUE



2022	D	2022	D
2022	Revenue	2023	Revenue
JUL	\$12,811.79	JUL	\$4,462.43
AUG	\$248,096.02	AUG	\$306,254.96
SEP	\$242,628.66	SEP	\$282,530.77
ОСТ	\$261,230.38	OCT	\$291,035.75
NOV	\$254,084.82	NOV	\$316,078.52
DEC	\$250,090.59	DEC	\$298,964.24
JAN	\$261,911.98	JAN	\$314,641.00
FEB	\$228,550.89	FEB	
MAR	\$254,113.40	MAR	
APR	\$221,189.54	APR	
MAY	\$331,278.83	MAY	
JUN	\$296,160.73	JUN	
YTD	\$2,862,147.63	YTD	\$1,813,967.67
% of BUDGET	119%	% of BUDGET	59%
BUDGET	\$2,409,909.00	BUDGET	\$3,092,000.00

<u>Special Revenue - Fiscal Year Revenue Comparison</u> As of January 2023				
<u>FY - 2022</u>	<u>FY – 2023</u>	\$ Difference	<u>% Increase/Decrease</u>	
\$1,530,854.24	\$1,813,967.67	\$283,113.43	16% Increase	

SPECIAL REVENUE FUND - OVERVIEW OF EXPENDITURES[^]



2022	Expend	Transfers	2023	Expend	Transfers
JUL	\$57,038.49	\$0.00	JUL	\$307,526.76	\$0.00
AUG	\$81,809.08	\$49,498.76*	AUG	\$300,545.79	\$0.00
SEP	\$27,093.91	\$0.00	SEP	\$20,608.29	\$0.00
ОСТ	\$83,593.17	\$151,267.00*	ОСТ	\$120,784.88	\$0.00
NOV	\$113,594.76	\$0.00	NOV	-\$3,641.41	\$0.00
DEC	\$13,892.61	\$241,834.55*	DEC	\$211,371.96	\$0.00
JAN	\$1,390,973.12	\$578,728.16*	JAN	\$1,150,919.06	\$0.00
FEB	\$15,707.59	\$88,779.86*	FEB		
MAR	\$1,255.21	\$0.00	MAR		
APR	\$1,597.11	\$0.00	APR		
MAY	\$780.19	\$77,352.46*	MAY		
JUN	\$11,156.13	\$1,448.16	JUN		
YTD	\$1,798,491.37	\$1,188,908.95*	YTD	\$2,108,115.33	\$0.00
% of f BUDGET	97%	214%	% of BUDGET	97%	0%
BUDGET	\$1,854,405.00	\$555,504.00	BUDGET	\$2,183,447.00	\$637,005.00

Cash on Hand as of January 31, 2023: \$4,628,428.08

Special Revenue Expenses - Fiscal Year Expense Comparison As of January 2023					
<u>FY - 2022</u>	<u>FY - 2023</u>	\$ Difference	<u>% Increase/Decrease</u>		
\$2,756,066.61	\$2,108,115.33	\$647,951.28	24% Decrease		

^{*} Includes transfer to the Simpsonville Arts Center for the Resolution #2019-05 (Arts Center Renovations)

SPECIAL REVENUE - OVERVIEW OF DEBT

H&A TAX REVENUE REFUNDING AND IMPROVEMENT BOND	Maturity Date	Original Amount	Remaining Balance (Principal)	Payments Already Made in FYE 2023	Amount Still Due in FYE 2023 (Principal & Interest)
2021 Revenue Bond	6/30/2036	\$14,155,000.00	\$13,225,000.00	\$0.00	\$1,280,350.00

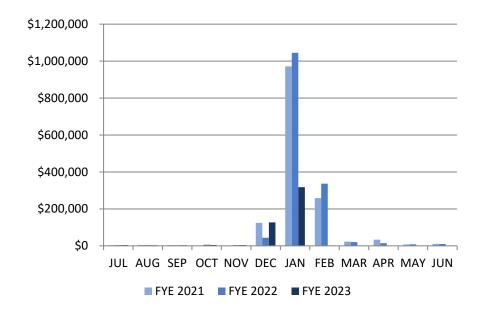
SPECIAL REVENUE - RESOLUTION NO. 2019-05

<u>Funding of Phase 1 - Renovation of the Simpsonville Arts Center</u>

AUTHORIZED FUNDING FROM H&A	Authorized Beginning Balance from H&A	ARC Grant	Transfer from H&A	Total Invoices	Remaining Balance H&A Portion	Remaining Balance ARC Grant
Beginning Balance	\$1,843,396.00	\$500,000.00	6/29/2020	\$91,298.84	\$1,752,097.16	\$500,000.00
			9/29/2020	\$13,352.41	\$1,738,744.75	\$500,000.00
			5/07/2021	\$91,756.58	\$1,646,988.17	\$500,000.00
			6/28/2021	\$349,148.25	\$1,297,839.92	\$299,768.00
			8/26/2021	\$49,498.76	\$1,248,341.16	\$111,891.00
			10/26/2021	\$151,267.00	\$1,097,074.16	\$ 0.00
			12/09/2021	\$241,834.55	\$ 855,239.61	\$ 0.00
			01/31/2022	\$578,728.16	\$ 276,511.45	\$ 0.00
			02/16/2022	\$88,779.86	\$ 187,731.59	\$ 0.00

2021 H&A TAX REVENUE BOND	Beginning Balance	Debt Service Payments	Principal/Interest/Construction	Ending Balance
Details		(Monthly Installment)	(Made by US Bank on behalf of City)	
US Bank – Interest Account	\$289,191.58	\$46,183.35	(\$287,675.00) Debt Service Payment \$818.97 – Interest Earned	\$48,518.90
US Bank – Principal Account	\$710,000.09	\$60,416.63	(\$705,000.00) Debt Service Payment \$2,086.82 – Interest Earned	\$67,503.54
US Bank – Construction Fund	\$13,298,324.79		(\$73,242.50) ColeJenest & Stone (\$3,000.00) Burdette Engineering \$15,096.78 – Interest Earned \$35,642.22 – (Loss)/Gain on Investment	\$13,272,821.29

PUBLIC WORKS ENTERPRISE FUND - OVERVIEW OF REVENUE[†]



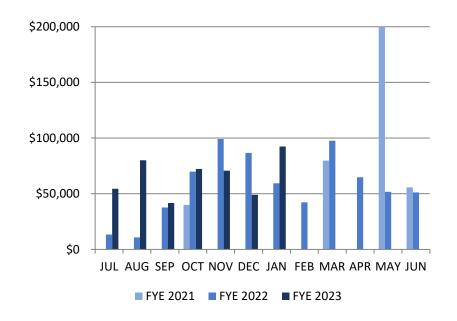
2022	Revenue	2023	Revenue
JUL	\$4,344.55	JUL	\$3,723.47
AUG	\$3,932.26	AUG	\$2,739.71
SEP	\$2,670.86	SEP	\$2,885.04
OCT	\$6,773.11	ОСТ	\$5,021.87
NOV	\$3,605.86	NOV	\$3,798.37
DEC	\$43,490.23	DEC	\$126,878.28
JAN	\$1,045,226.47	JAN	\$317,655.68
FEB	\$336,751.17	FEB	
MAR	\$20,305.01	MAR	
APR	\$14,067.60	APR	
MAY	\$8,609.39	MAY	
JUN	\$9,957.90	JUN	
YTD	\$1,499,734.41	YTD	\$462,702.42
% of Budget	106%	% of Budget	31%
Budget	\$1,421.500.00	Budget	\$1,478,500.00

Special Revenue Expenses - Fiscal Year Expense Comparison

<u>FY - 2022</u> \$1,110,043.34 <u>FY - 2023</u> \$462,702.42 As of January 2023 \$ Difference \$647,340.92

<u>% Increase/Decrease</u> 158% Decrease

PUBLIC WORK ENTERPRISE FUND - OVERVIEW OF EXPENDITURES



2022	Expenditures	2023	Expenditures
JUL	\$13,314.08	JUL	\$52,019.62
AUG	\$10,731.88	AUG	\$80,046.86
SEP	\$37,736.42	SEP	\$41,681.12
OCT	\$69,904.28	OCT	\$72,274.90
NOV	\$99,188.33	NOV	\$70,453.75
DEC	\$86,713.09	DEC	\$49,034.86
JAN	\$59,375.69	JAN	\$92,427.55
FEB	\$42,299.89	FEB	
MAR	\$97,589.12	MAR	
APR	\$64,877.27	APR	
MAY	\$51,747.12	MAY	
JUN	\$51,228.20	JUN	
YTD	\$684,705.37	YTD	\$457,938.66
% of Budget	60%	% of Budget	43%
Budget	\$1,148,160.00	Budget	\$1,138,821.00

Cash on Hand as of January 31, 2023: \$390,807.07

PUBLIC WORK ENTERPRISE FUND - EXPENDITURE DETAIL (Purchased from Fund Balance)

V	endor	Description	Cost

Account	Budgeted Expenditures	YTD	Encumbrance	Remaining Balance	Percent
		Expenditures			Remaining
Mayor/Council	\$140,294.00	\$73,898.30	\$0.00	\$66,395.70	47%
Administration					
Administration	\$3,171,118.00	\$1,478,362.50	\$450.00	\$1,692,305.50	53%
Court	\$288,203.00	\$153,645.76	\$0.00	\$134,557.24	47%
Police					
Police	\$5,883,694.00	\$3,216,882.72	\$161,001.29	\$2,505,810.99	43%
Dispatch	\$688,689.00	\$303,768.30	\$0.00	\$384,920.70	56%
Fire	\$7,416,580.00	\$4,047,185.72	\$62,777.94	\$3,306,616.34	45%
Public Works					
Public Works	\$1,843,921.00	\$889,899.76	\$0.00	\$954,020.24	52%
Sewer	\$1,402,496.00	\$562,143.87	\$16,500.00	\$573,852.13	50%
Garage	\$310,309.00	\$156,479.45	\$0.00	\$153,829.55	50%
Recreation					
Recreation	\$1,565,088.00	\$833,187.24	\$27,815.03	\$704,084.73	45%
Heritage Park	\$980,055.00	\$523,440.02	\$41,974.28	\$414,640.70	42%
Amphitheater	\$50,017.00	\$24,344.49	\$0.00	\$25,672.51	51%
Special Revenue*	\$2,820,452.00	\$2,108,115.33	\$150,000.00	\$562,336.67	20%
PW Enterprise Fund	\$1,388,821.00	\$457,938.66	\$0.00	\$614,302.34	57%

^{*}Includes transfers to Arts Center for Council approved Resolution #2019-05 (Fund Phase I of the Simpsonville Arts Center Renovations)

Department	Purchase Order Number	Purchase Order Date	Vendor	Description	Purchase Order Total	Status
Fire Department	1000087	07/01/2022	Firehouse Innovations Corp	Forceable Entry Door	\$8,273.30	Complete
Police Department	1000088	07/06/2022	Santee Automotive	8 – 2022 Ford Interceptors AWD	\$283,864.00	Canceled
Fire Department	1000089	07/11/2022	Safe Industries	Ready Rack Gear Storage	\$3,445.00	Complete
Fire Department	1000090	07/11/2022	Safe Industries	MSA Lunar Thermal Imaging Camera	\$6,090.76	Complete
Fire Department	1000091	07/11/2022	Safe Industries	Akron Revolution Piston Intake	\$5,469.90	Complete
Public Works	1000092	07/15/2022	Hills Machinery Company	Blue Diamond Pick-up Broom	\$14,802.90	Open
Police Department	1000093	07/15/2022	Eagle Carports	24 x 60 Garage w/Roll Up Doors	\$19,231.48	Open
Fire Department	1000094	07/18/2022	OSi Federal Technology	DT Research Rugged Tablet	\$2,739.95	Complete
Public Works/Admin	1000095	07/18/2022	Esri	ARC GIS Maintenance/License	\$3,800.00	Complete
Public Works	1000096	07/18/2022	Carolina Industrial Equipment	Leaf Truck	\$248,675.00	Complete
Parks & Recreation	1000097	07/19/2022	Gameon	Football Jersey	\$6,908.82	Complete
Police Department	1000098	07/26/2022	West Chatham Warning	Patrol Vehicle Upfit	\$ 81,315.33	Canceled
Parks & Recreation	1000099	07/27/2022	Piedmont Door Solutions	Automatic Door-Senior Center	\$27,815.03	Complete
Fire Department	1000100	08/03/2022	NetZero	Upper Room UVGI Units	\$10,403.90	Complete
Parks & Recreation	1000101	08/01/2022	Focused Technology	Outdoor Movie System	\$14,999.00	Complete
Parks & Recreation	1000102	08/08/2022	NetZero	UVGI Units	\$7,105.50	Complete
Parks & Recreation	1000103	08/09/2022	Mastercraft Renovation Sys.	Retractable Bleacher System	\$26,308.00	Complete
Parks & Recreation	1000104	08/16/2022	Virco	Stackable Chairs	\$5,348.76	Complete
Fire Department	1000105	08/16/2022	Safe Industries	Globe Jacket/Pants	\$24,539.00	Open
Fire Department	1000106	08/15/2022	Carolina Granite	Replacement Counter Top	\$4,234.70	Complete
Parks & Recreation	1000107	08/17/2022	Gameon	Baseball/Softball Jerseys	\$16,066.34	Complete
Parks & Recreation	1000108	08/17/2022	Gameon	Custom Printed Cap	\$11,501.00	Complete
Parks & Recreation	1000109	08/17/2022	Gameon	Cheer Uniforms	\$14,127.68	Complete
Public Works	1000110	08/23/2022	Schaefer Systems	Black Garbage Cans	\$50,165.09	Complete
Parks & Recreation	1000111	08/19/2022	Capital One	Flag Football Set	\$8,880.00	Complete
Fire Department	1000112	08/29/2022	West Chatham Warning	Lights & Lettering	\$3,875.61	Open
Public Works	1000113	09/06/2022	Border State	Lanterns – Column Signs	\$6,678.00	Complete
Public Works	1000114	09/06/2022	Cartegraph System	SolutionServices—ComputerSoftware	\$36,756.72	Open
Fire Department	1000115	09/12/2022	Lynnstar Construction	Replace Parking Lot – Station 4	\$146,000.00	Complete
Public Works	1000116	09/14/2022	Firmin Ford	2022 Ford F250XL	\$63,525.00	Complete

Department	Purchase Order Number	Purchase Order Date	Vendor	Description	Purchase Order Total	Status
Police Department	1000117	09/15/2022	Santee Automotive	6 – 2022 Ford Police Interceptor	\$212,898.00	Complete
Police Department	1000118	09/15/2022	West Chatham Warning	6 - Patrol Vehicle Upfit	\$64,683.74	Open
Fire Department	1000119	09/23/2022	Safe Industries	Uniforms – Shirts	\$2,957.40	Complete
Fire Department	1000120	09/23/2022	Safe Industries	Uniforms – Pants	\$10,865.53	Open
Fire Department	1000121	09/23/2022	Safe Industries	Uniforms – Polo	\$3,488.30	Open
Public Works	1000122	09/26/2022	Cooper Motor	2023 Dodge Ram	\$74,889.00	Open
Public Works	1000123	09/28/2022	Amick Equipment	Petersen TL-3 Grapple Truck	\$192,988.80	Complete
Parks & Recereation	1000124	10/03/2022	Hills Machinery Company	Hudson 7 Ton Trailer	\$10,796.10	Open
Police Department	1000125	10/07/2022	Axon Enterprises	Blackhawk X26P (SRO Grant)	\$2,969.08	Complete
Police Department	1000126	10/07/2022	Motorola Solutions	Motorola Radio APX6500 (SRO Grant)	\$22,757.19	Open
Police Department	1000127	10/07/2022	Santee Automotive	2022 Ford Police (SRO Grant)	\$70,966.00	Complete
Police Department	1000128	10/11/2022	Utility Associates	Utility Bodyworn Camera	\$160,020.00	Complete
Parks & Recreation	1000129	10/17/2022	BMG Flooring	Hallway Carpet	\$6,865.42	Complete
Police Department	1000130	10/18/2022	SC Dept of Juvenile Justice	Juvenile Housing	\$10,000.00	Open
Fire Department	1000131	10/18/2022	Kimball Communications	800 MHZ's Radios	\$9,860.69	Open
Administration	1000132	10/18/2022	Vic Bailey Ford	2022 Ford Ranger	\$23,653.00	Open
Police Department	1000133	11/14/2022	Craig's Firearm Supply	Glock Model 21 (Grant)	\$1,013.04	Complete
Police Department	1000134	11/14/2022	Craig's Firearm Supply	Glock Model 21	\$2,532.60	Complete
Police Department	1000135	11/16/2022	Lawmen's Distribution	Smith & Wesson Model 642	\$2,331.21	Open
Police Department	1000136	11/16/2022	Lawmen's Distribution	Smith & Wesson Model 642 (Grant)	\$939.45	Complete
Police Department	1000137	11/16/2022	Pilgrim and Sons Concrete	24 x 60 Concrete Pad	\$12,571.60	Open
Parks & Recreation	1000138	11/22/2022	Bailey Heating & Control Serv.	12.5 HVAC Gas Unit	\$24,750.00	Open
Police Department	1000139	11/22/2022	Motorola Solutions	Mobile Radio APX6500	\$23,564.06	Open
Parks & Recreation	1000140	11/22/2022	Gameon	Youth/Adult Caps	\$14,606.80	Complete
Parks & Recreation	1000141	12/05/2022	J Callahan Construction	CCNB ADA Compliance	\$375,000.00	Open
Parks & Recreation	1000142	12/09/2022	Deere & Company	John Deere Gator XUV835E	\$31,178.18	Open
Fire Department	1000143	12/14/2022	US Patriot	Body Armor (Replacement)	\$6,154.73	Open
Parks & Recreation	1000144	12/21/2022	Gameon	Basketballs Jersey (Reversable)	\$5,289.40	Complete
Fire Department	1000145	01/10/2023	Wally's Fire & Safety Equip.	Wall Mounted Gear Rack	\$3,994.08	Open
Police Department	1000146	01/10/2023	Motorola Solutions	Motorola APX Consolette	\$9,408.25	Open

Department	Purchase Order Number	Purchase Order Date	Vendor	Description	Purchase Order Total	Status
Police Department	1000147	01/17/2023	Ridgeline Technology	Panasonic 55 Toughbook	\$14,052.95	Open
Police Department	1000148	01/18/2023	Gosling Electrical Services	Electrical for Building at HP	\$7,208.00	Open