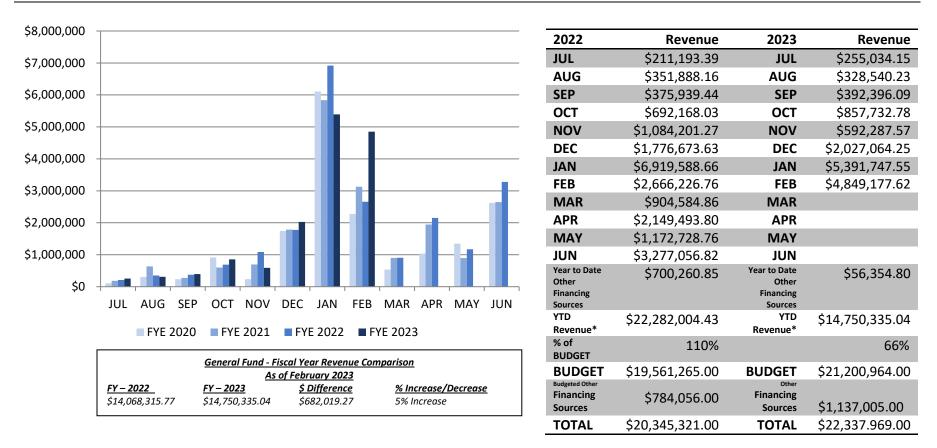


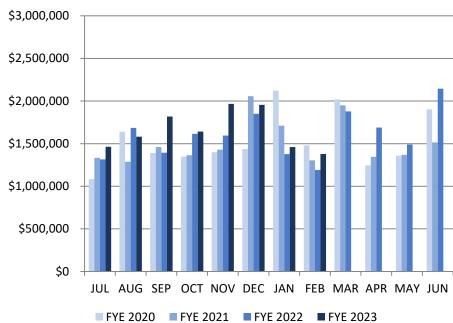
# **MONTHLY FINANCIAL UPDATE – February 2023**

### **GENERAL FUND - OVERVIEW OF REVENUE**



\*YTD Revenue includes other financing sources (Proceeds disposal of assets/Insurance Proceeds/Transfers from Special Revenue) Other Financing Sources:

Year-to-Date Other Financing Sources:	<u>\$56,354.80</u>
Transfer from PW Enterprise Fund	<u>\$ 0.00</u>
Insurance Proceeds	\$ 6,414.80
Proceeds on Disposals Capital Assets	\$49,940.00



2022	Expenditures	2023	Expenditures
JUL	\$1,314,397.13	JUL	\$1,289,881.77
AUG	\$1,684,809.07	AUG	\$1,582,620.61
SEP	\$1,393,370.11	SEP	\$1,817,859.46
OCT	\$1,614,995.41	ОСТ	\$1,641,005.50
NOV	\$1,595,685.75	NOV	\$1,954,832.14
DEC	\$1,850,459.73	DEC	\$1,955,773.48
JAN	\$1,377,865.20	JAN	\$1,459,121.30
FEB	\$1,191,227.02	FEB	\$1,379,273.57
MAR	\$1,878,636.01	MAR	
APR	\$1,689,603.76	APR	
MAY	\$1,490,303.24	MAY	
JUN	\$2,145,491.63	JUN	
YTD	\$19,226,844.06	YTD	\$13,080,367.83

95%

\$20,345,321.00

% of BUDGET

BUDGET

### **GENERAL FUND - OVERVIEW OF EXPENDITURES**

General Fund - Fiscal Year Expense Comparison							
As of February 2023							
<u>FY – 202</u>	<u>FY – 2023</u>	\$ Difference	<u>% Increase/Decrease</u>				
\$12,022,809.42	\$13,080,367.83	\$1,057,558.41	8% Increase				

Cash on Hand as of February 28, 2023: \$19,682,241.08

% of BUDGET

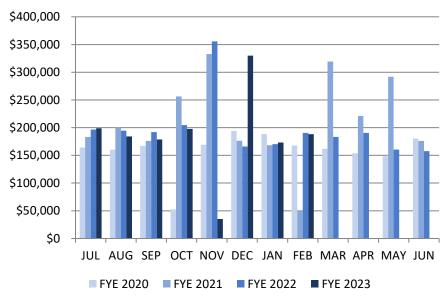
**BUDGET** \$22,337,969.00

59%

## **GENERAL FUND – OVERVIEW OF DEBT**

GENERAL OBLICATION BONDS	Maturity Date	Original Amount	Remaining Balance (Principal)	Payments Already Made in FYE 2023	Amount Still Due in FYE 2023 (Principal & Interest)
2019 G.O. Bond	4/1/2026	\$772,000	\$451,000.00	\$0.00	\$118,817.00
INSTALLMENT PURCHASE REVENUE BONDS	Maturity Date	Original Amount	Remaining Balance (Principal)	Payments Already Made in FYE 2023	Amount Still Due in FYE 2023 (Principal & Interest)
2021 IPRB	6/30/2042	\$11,300,000.00	\$11,300,000.00	\$207,496.88	\$592,503.12

2021 IPRB Details	Beginning Balance	Debt Service Payments (Monthly Installment)	Principal/Interest/Construction (Made by US Bank on behalf of City)	Ending Balance
US Bank – Project Fund	\$12,053,763.33		(\$69,434.56) DP3 \$3,872.16 Interest \$23,021.09 – (Loss)/Gain on investment	\$12,011,222.02



## SEWER FUND – OVERVIEW OF REVENUE<sup>+</sup>

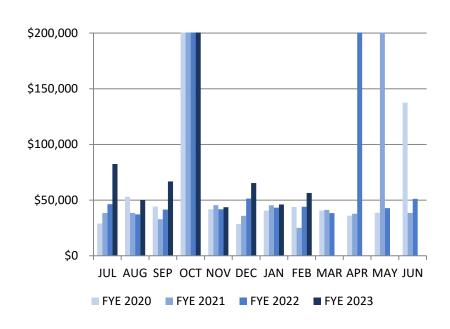
2022	Revenue	2023	Revenue
JUL	\$196,557.98	JUL	\$198,793.41
AUG	\$194,555.97	AUG	\$184,016.63
SEP	\$191,890.84	SEP	\$178,594.97
ОСТ	\$204,670.79	ОСТ	\$197,643.63
NOV	\$355,574.79	NOV	\$35,289.35*
DEC	\$165,850.50	DEC	\$330,057.34
JAN	\$170,334.61	JAN	\$173,065.25
FEB	\$190,619.53	FEB	\$188,135.16
MAR	\$183,374.59	MAR	
APR	\$190,400.43	APR	
MAY	\$160,477.76	MAY	
JUN	\$157,981.34	JUN	
YTD	\$2,362,289.13	YTD	\$1,485,595.74
% of BUDGET	108%	% of BUDGET	67%
BUDGET	\$2,187,000.00	BUDGET	\$2,215,000.00

+ Excludes donated sewer infrastructure

Sewer Fund - Fiscal Year Revenue Comparison						
	As of February 2023					
<u>FY – 2022</u>	F <u>Y – 2023</u>	<u>\$ Difference</u>	<u>% Increase/Decrease</u>			
\$1,670,047.78	\$1,485,595.74	\$184,452.04	11% Decrease			

\*November revenues were not received until December from Greenville Water

### **SEWER FUND - OVERVIEW OF EXPENDITURES<sup>‡</sup>**



2022	Expenditures	2023	Expenditures
JUL	\$46,266.91	JUL	\$79,199.33
AUG	\$37,094.52	AUG	\$50,138.97
SEP	\$41,519.93	SEP	\$66,756.56
ОСТ	\$211,333.82	ОСТ	\$211,326.04
NOV	\$41,692.54	NOV	\$43,454.90
DEC	\$51,380.84	DEC	\$65,257.17
JAN	\$43,168.15	JAN	\$46,010.90
FEB	\$44,093.02	FEB	\$56,331.03
MAR	\$38,284.75	MAR	
APR	\$212,747.17	APR	
MAY	\$42,696.88	MAY	
JUN	\$51,130.30	JUN	
YTD	\$861,408.83	YTD	\$618,474.90
% of BUDGET	79%	% of BUDGET	54%
BUDGET	\$1,086,740.00	BUDGET	\$1,402,496.00

#### **ASSETS\***

FYE 2023 EQUIPMENT PURCHASES (YTD): \$0.00 FYE 2023 VEHICLE PURCHASES (YTD): \$63,102.00 Cash on Hand as of February 28, 2023: \$5,655,938.06

Sewer Fund - Fiscal Year Expense Comparison						
As of February 2023						
<u>FY – 2022</u>	<u>FY – 2023</u>	<u>\$ Difference</u>	Increase/Decrease			
\$516,549.73	\$618,474.90	\$101,925.17	16% Increase			
<i>Ş</i> J10,343.73	<i>2010,474.30</i>	<i>9101,923.17</i>	10% 110 2032			

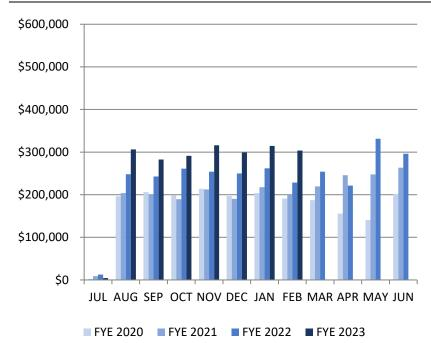
#### LIABILITIES\*

<b>REVENUE BOND*</b>	Maturity Date	Original Amount	Remaining Balance (Principal)	Payments Already Made in FYE 2023	Amount Still Due in FYE 2023 (Principal & Interest)
2016 Revenue Bond	4/1/2037	\$10,270,000.00	\$8,370,000.00	\$0.00	\$745,212.50

‡ Excludes depreciation expenses\* Not included in expenditure report

2016 Sewer Revenue Bond Details	Beginning Balance	Debt Service Payments (Monthly Installment)	Principal/Interest/Construction (Made by US Bank on behalf of City)	Ending Balance
US Bank – Debt Service Fund	\$459,498.99	\$62,101.04	\$1,336.84 - Interest	\$522,936.87

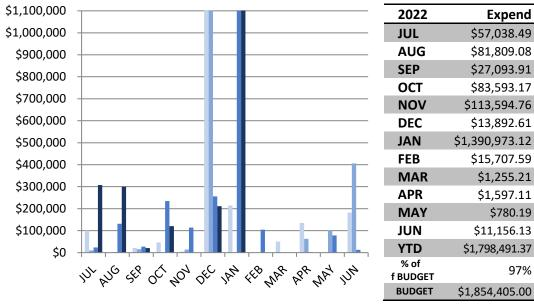




2022	Revenue	2023	Revenue
JUL	\$12,811.79	JUL	\$4,462.43
AUG	\$248,096.02	AUG	\$306,254.96
SEP	\$242,628.66	SEP	\$282,530.77
ОСТ	\$261,230.38	ОСТ	\$291,035.75
NOV	\$254,084.82	NOV	\$316,078.52
DEC	\$250 <i>,</i> 090.59	DEC	\$298,964.24
JAN	\$261,911.98	JAN	\$314,641.00
FEB	\$228,550.89	FEB	\$303,524.22
MAR	\$254,113.40	MAR	
APR	\$221,189.54	APR	
MAY	\$331,278.83	MAY	
JUN	\$296,160.73	JUN	
YTD	\$2,862,147.63	YTD	\$2,117,491.89
% of BUDGET	119%	% of BUDGET	68%
BUDGET	\$2,409,909.00	BUDGET	\$3,092,000.00

Special Revenue - Fiscal Year Revenue Comparison							
As of February 2023							
<u>FY – 2022</u>	<u>FY – 2023</u>	<u>\$ Difference</u>	<u>% Increase/Decrease</u>				
\$1,759,405.13	\$2,117,491.89	\$358,086.76	17% Increase				





	+ /	+,		1 /	
SEP	\$27,093.91	\$0.00	SEP	\$20,608.29	\$0.00
ОСТ	\$83,593.17	\$151,267.00*	ОСТ	\$120,784.88	\$0.00
VOV	\$113,594.76	\$0.00	NOV	-\$3,641.41	\$0.00
DEC	\$13,892.61	\$241,834.55*	DEC	\$211,371.96	\$0.00
AN	\$1,390,973.12	\$578,728.16*	JAN	\$1,150,919.06	\$0.00
EB	\$15,707.59	\$88,779.86*	FEB	\$677.59	
MAR	\$1,255.21	\$0.00	MAR		
<b>APR</b>	\$1,597.11	\$0.00	APR		
MAY	\$780.19	\$77,352.46*	MAY		
UN	\$11,156.13	\$1,448.16	JUN		
/TD	\$1,798,491.37	\$1,188,908.95*	YTD	\$2,108,792.92	\$0.00
% of SUDGET	97%	214%	% of BUDGET	97%	0%
UDGET	\$1,854,405.00	\$555,504.00	BUDGET	\$2,183,447.00	\$637,005.00

2023

JUL

AUG

Expend

\$307,526.76

\$300,545.79

Transfers

\$0.00

\$0.00

Transfers

\$49,498.76\*

\$0.00

■ FYE 2020 ■ FYE 2021 ■ FYE 2022 ■ FYE 2023

Cash on Hand as of February 28, 2023: \$4,331,074.13

Special Revenue Expenses - Fiscal Year Expense Comparison						
<u>As of February 2023</u>						
<u>FY – 2022</u>	<u>FY – 2023</u>	<u>\$ Difference</u>	<u>% Increase/Decrease</u>			
\$2,860,554.06	\$2,108,792.92	\$751,761.14	26% Decrease			

\* Includes transfer to the Simpsonville Arts Center for the Resolution #2019-05 (Arts Center Renovations)

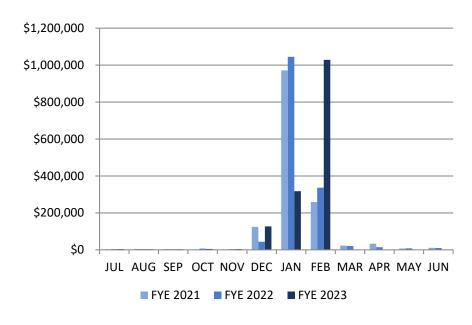
## **SPECIAL REVENUE - OVERVIEW OF DEBT**

H&A TAX REVENUE REFUNDING AND IMPROVEMENT BOND	Maturity Date	Original Amount	Remaining Balance (Principal)	Payments Already Made in FYE 2023	Amount Still Due in FYE 2023 (Principal & Interest)
2021 Revenue Bond	6/30/2036	\$14,155,000.00	\$13,225,000.00	\$992,675.00	\$287,675.00

### **SPECIAL REVENUE - RESOLUTION NO. 2019-05**

## Funding of Phase 1 - Renovation of the Simpsonville Arts Center

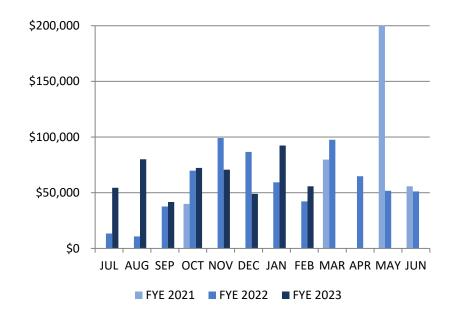
AUTHORIZED FUNDING FROM H&A	Authorized Beginning Balance from H&A	ARC Grant	Transfer from H&A	Total Invoices	Bala H&	nining Ince &A tion	Ba	naining alance C Grant
Beginning Balance	\$1,843,396.0	00 \$500,000.00	6/29/2020	\$91,298.84	\$1,752	,097.16	\$50	0,000.00
			9/29/2020	\$13,352.41	\$1,738	,744.75	\$50	0,000.00
			5/07/2021	\$91,756.58	\$1,646	,988.17	\$50	0,000.00
			6/28/2021	\$349,148.25	\$1,297	,839.92	\$29	9,768.00
			8/26/2021	\$49,498.76	\$1,248	,341.16	\$11	1,891.00
			10/26/2021	\$151,267.00		,074.16	\$	0.00
		:	12/09/2021	\$241,834.55		239.61	\$	0.00
		(	01/31/2022	\$578,728.16		511.45	\$	0.00
		(	02/16/2022	\$88,779.86	\$ 187	,731.59	\$	0.00
2021 H&A TAX REVENUE BOND	Beginning Balance	Debt Service Payments	Principo	al/Interest/Constru	ction	E	inding Ba	lance
Details		(Monthly Installment)	(Made	by US Bank on behalf of C	ïty)			
US Bank – Interest Account	\$48,518.90	\$46,183.33	\$163.72 – Ir	nterest Earned		\$94,865	5.9 <mark>5</mark>	
US Bank – Principal Account	\$67,503.54	\$60,416.67	\$295.29 – Ir	nterest Earned		\$128,21	5.50	
US Bank – Construction Fund	\$13,272,821.29		\$23,580.03 – Interest Earned \$13,295,723.73   (\$677.59) – (Loss)/Gain on Investment \$13,295,723.73					



## **PUBLIC WORKS ENTERPRISE FUND – OVERVIEW OF REVENUE<sup>+</sup>**

2022	Revenue	2023	Revenue
JUL	\$4,344.55	JUL	\$3,723.47
AUG	\$3,932.26	AUG	\$2,739.71
SEP	\$2,670.86	SEP	\$2,885.04
ОСТ	\$6,773.11	ОСТ	\$5,021.87
NOV	\$3,605.86	NOV	\$3,798.37
DEC	\$43,490.23	DEC	\$126,878.28
JAN	\$1,045,226.47	JAN	\$317,655.68
FEB	\$336,751.17	FEB	\$1,029,811.47
MAR	\$20,305.01	MAR	
APR	\$14,067.60	APR	
MAY	\$8,609.39	MAY	
JUN	\$9,957.90	JUN	
YTD	\$1,499,734.41	YTD	\$1,492,513.89
% of Budget	106%	% of Budget	101%
Budget	\$1,421.500.00	Budget	\$1,478,500.00

As of February 2023					
<u>FY – 2022</u>	FY – 2023	\$ Difference	<u>% Increase/Decrease</u>		
\$1,446,794.51	\$1,492,513.89	\$45,719.38	3% Increase		



\_

2022	Expenditures	2023	Expenditures
JUL	\$13,314.08	JUL	\$52,019.62
AUG	\$10,731.88	AUG	\$80,046.86
SEP	\$37,736.42	SEP	\$41,681.12
ОСТ	\$69,904.28	ОСТ	\$72,274.90
NOV	\$99 <i>,</i> 188.33	NOV	\$70,453.75
DEC	\$86,713.09	DEC	\$49 <i>,</i> 034.86
JAN	\$59 <i>,</i> 375.69	JAN	\$92,427.55
FEB	\$42,299.89	FEB	\$55 <i>,</i> 754.99
MAR	\$97,589.12	MAR	
APR	\$64,877.27	APR	
MAY	\$51,747.12	MAY	
JUN	\$51,228.20	JUN	
YTD	\$684,705.37	YTD	\$513,693.65
% of Budget	60%	% of Budget	48%
Budget	\$1,148,160.00	Budget	\$1,138,821.00

Cash on Hand as of February 28, 2023: \$1,722,680.50

## **PUBLIC WORK ENTERPRISE FUND – EXPENDITURE DETAIL (Purchased from Fund Balance)**

Vendor	Descrip	ion Cost	

#### **PUBLIC WORK ENTERPRISE FUND – OVERVIEW OF EXPENDITURES**

Account	Budgeted Expenditures	YTD	Encumbrance	Remaining Balance	Percent
		Expenditures			Remaining
Mayor/Council	\$140,294.00	\$84,164.54	\$0.00	\$56,129.46	40%
Administration					
Administration	\$3,171,118.00	\$1,598,577.70	\$450.00	\$1,572,090.30	50%
Court	\$288,203.00	\$171,634.94	\$0.00	\$116,568.06	40%
Police					
Police	\$5,883,694.00	\$3,601,957.32	\$142,587.44	\$2,139,150.24	36%
Dispatch	\$688,689.00	\$344,510.52	\$0.00	\$344,178.48	50%
Fire	\$7,416,580.00	\$4,582,929.53	\$49,041.64	\$2,784,608.83	38%
Public Works					
Public Works	\$1,843,921.00	\$978,930.47	\$0.00	\$864,989.53	47%
Sewer	\$1,402,496.00	\$618,474.90	\$16,500.00	\$517,521.10	45%
Garage	\$310,309.00	\$177,285.20	\$0.00	\$133,023.80	43%
Recreation					
Recreation	\$1,565,088.00	\$928,440.15	\$0.00	\$636,646.85	41%
Heritage Park	\$980,055.00	\$583,834.13	\$41,974.28	\$354,246.59	36%
Amphitheater	\$50,017.00	\$28,103.33	\$0.00	\$21,913.67	44%
Special Revenue	\$2,820,452.00	\$2,108,792.92	\$37,500.00	\$674,159.08	24%
PW Enterprise Fund	\$1,388,821.00	\$513,693.65	\$0.00	\$558,547.35	52%

	Purchase	Purchase			Purchase	
Department	Order	Order	Vendor	Description	Order	Status
	Number	Date			Total	
Fire Department	1000087	07/01/2022	Firehouse Innovations Corp	Forceable Entry Door	\$8,273.30	Complete
Police Department	<del>1000088</del>	<del>07/06/2022</del>	Santee Automotive	8 – 2022 Ford Interceptors AWD	<del>\$283,864.00</del>	Canceled
Fire Department	1000089	07/11/2022	Safe Industries	Ready Rack Gear Storage	\$3,445.00	Complete
Fire Department	1000090	07/11/2022	Safe Industries	MSA Lunar Thermal Imaging Camera	\$6,090.76	Complete
Fire Department	1000091	07/11/2022	Safe Industries	Akron Revolution Piston Intake	\$5,469.90	Complete
Public Works	1000092	07/15/2022	Hills Machinery Company	Blue Diamond Pick-up Broom	\$14,802.90	Open
Police Department	1000093	07/15/2022	Eagle Carports	24 x 60 Garage w/Roll Up Doors	\$19,231.48	Open
Fire Department	1000094	07/18/2022	OSi Federal Technology	DT Research Rugged Tablet	\$2,739.95	Complete
Public Works/Admin	1000095	07/18/2022	Esri	ARC GIS Maintenance/License	\$3,800.00	Complete
Public Works	1000096	07/18/2022	Carolina Industrial Equipment	Leaf Truck	\$248,675.00	Complete
Parks & Recreation	1000097	07/19/2022	Gameon	Football Jersey	\$6,908.82	Complete
Police Department	<del>1000098</del>	<del>07/26/2022</del>	West Chatham Warning	Patrol Vehicle Upfit	<del>\$81,315.33</del>	Canceled
Parks & Recreation	1000099	07/27/2022	Piedmont Door Solutions	Automatic Door-Senior Center	\$27,815.03	Complete
Fire Department	1000100	08/03/2022	NetZero	Upper Room UVGI Units	\$10,403.90	Complete
Parks & Recreation	1000101	08/01/2022	Focused Technology	Outdoor Movie System	\$14,999.00	Complete
Parks & Recreation	1000102	08/08/2022	NetZero	UVGI Units	\$7,105.50	Complete
Parks & Recreation	1000103	08/09/2022	Mastercraft Renovation Sys.	Retractable Bleacher System	\$26,308.00	Complete
Parks & Recreation	1000104	08/16/2022	Virco	Stackable Chairs	\$5,348.76	Complete
Fire Department	1000105	08/16/2022	Safe Industries	Globe Jacket/Pants	\$24,539.00	Complete
Fire Department	1000106	08/15/2022	Carolina Granite	Replacement Counter Top	\$4,234.70	Complete
Parks & Recreation	1000107	08/17/2022	Gameon	Baseball/Softball Jerseys	\$16,066.34	Complete
Parks & Recreation	1000108	08/17/2022	Gameon	Custom Printed Cap	\$11,501.00	Complete
Parks & Recreation	1000109	08/17/2022	Gameon	Cheer Uniforms	\$14,127.68	Complete
Public Works	1000110	08/23/2022	Schaefer Systems	Black Garbage Cans	\$50,165.09	Complete
Parks & Recreation	1000111	08/19/2022	Capital One	Flag Football Set	\$8,880.00	Complete
Fire Department	1000112	08/29/2022	West Chatham Warning	Lights & Lettering	\$3,875.61	Complete
Public Works	1000113	09/06/2022	Border State	Lanterns – Column Signs	\$6,678.00	Complete
Public Works	1000114	09/06/2022	Cartegraph System	SolutionServices–ComputerSoftware	\$36,756.72	Open
Fire Department	1000115	09/12/2022	Lynnstar Construction	Replace Parking Lot – Station 4	\$146,000.00	Complete
Public Works	1000116	09/14/2022	Firmin Ford	2022 Ford F250XL	\$63,525.00	Complete

	Purchase	Purchase			Purchase	
Department	Order	Order	Vendor	Description	Order	Status
	Number	Date			Total	
Police Department	1000117	09/15/2022	Santee Automotive	6 – 2022 Ford Police Interceptor	\$212,898.00	Complete
Police Department	1000118	09/15/2022	West Chatham Warning	6 - Patrol Vehicle Upfit	\$64,683.74	Open
Fire Department	1000119	09/23/2022	Safe Industries	Uniforms – Shirts	\$2,957.40	Complete
Fire Department	1000120	09/23/2022	Safe Industries	Uniforms – Pants	\$10,865.53	Complete
Fire Department	1000121	09/23/2022	Safe Industries	Uniforms – Polo	\$3,488.30	Complete
Public Works	1000122	09/26/2022	Cooper Motor	2023 Dodge Ram	\$74,889.00	Open
Public Works	1000123	09/28/2022	Amick Equipment	Petersen TL-3 Grapple Truck	\$192,988.80	Complete
Parks & Recereation	1000124	10/03/2022	Hills Machinery Company	Hudson 7 Ton Trailer	\$10,796.10	Open
Police Department	1000125	10/07/2022	Axon Enterprises	Blackhawk X26P (SRO Grant)	\$2,969.08	Complete
Police Department	1000126	10/07/2022	Motorola Solutions	Motorola Radio APX6500 (SRO Grant)	\$22,757.19	Open
Police Department	1000127	10/07/2022	Santee Automotive	2022 Ford Police (SRO Grant)	\$70,966.00	Complete
Police Department	1000128	10/11/2022	Utility Associates	Utility Bodyworn Camera	\$160,020.00	Complete
Parks & Recreation	1000129	10/17/2022	BMG Flooring	Hallway Carpet	\$6,865.42	Complete
Police Department	1000130	10/18/2022	SC Dept of Juvenile Justice	Juvenile Housing	\$10,000.00	Open
Fire Department	1000131	10/18/2022	Kimball Communications	800 MHZ's Radios	\$9,860.69	Complete
Administration	1000132	10/18/2022	Vic Bailey Ford	2022 Ford Ranger	\$23,653.00	Open
Police Department	1000133	11/14/2022	Craig's Firearm Supply	Glock Model 21 (Grant)	\$1,013.04	Complete
Police Department	1000134	11/14/2022	Craig's Firearm Supply	Glock Model 21	\$2,532.60	Complete
Police Department	1000135	11/16/2022	Lawmen's Distribution	Smith & Wesson Model 642	\$2,331.21	Complete
Police Department	1000136	11/16/2022	Lawmen's Distribution	Smith & Wesson Model 642 (Grant)	\$939.45	Complete
Police Department	1000137	11/16/2022	Pilgrim and Sons Concrete	24 x 60 Concrete Pad	\$12,571.60	Complete
Parks & Recreation	1000138	11/22/2022	Bailey Heating & Control Serv.	12.5 HVAC Gas Unit	\$24,750.00	Complete
Police Department	1000139	11/22/2022	Motorola Solutions	Mobile Radio APX6500	\$23,564.06	Open
Parks & Recreation	1000140	11/22/2022	Gameon	Youth/Adult Caps	\$14,606.80	Complete
Parks & Recreation	1000141	12/05/2022	J Callahan Construction	CCNB ADA Compliance	\$375,000.00	Open
Parks & Recreation	1000142	12/09/2022	Deere & Company	John Deere Gator XUV835E	\$31,178.18	Open
Fire Department	1000143	12/14/2022	US Patriot	Body Armor (Replacement)	\$6,154.73	Open
Parks & Recreation	1000144	12/21/2022	Gameon	Basketballs Jersey (Reversable)	\$5,289.40	Complete
Fire Department	1000145	01/10/2023	Wally's Fire & Safety Equip.	Wall Mounted Gear Rack	\$3,994.08	Open
Police Department	1000146	01/10/2023	Motorola Solutions	Motorola APX Consolette	\$9,408.25	Complete

Department	Purchase Order Number	Purchase Order Date	Vendor	Description	Purchase Order Total	Status
Police Department	1000147	01/17/2023	Ridgeline Technology	Panasonic 55 Toughbook	\$14,052.95	Open
Police Department	1000148	01/18/2023	Gosling Electrical Services	Electrical for Building at HP	\$7,208.00	Open
Public Works	1000149	02/14/2023	Benson Ford Mercury	2022 Ford F250 XL 4x4	\$63,102.00	Complete
Police Department	1000150	02/20/2023	Craig's Firearm Supply	Glock 30 Gen 4 – 45 cal	\$1,519.56	Complete