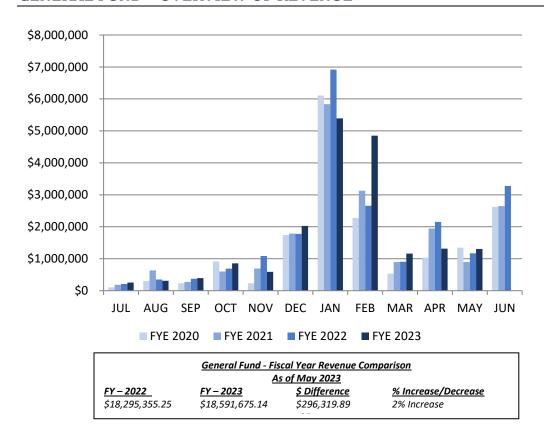


# **MONTHLY FINANCIAL UPDATE - May 2023**

#### **GENERAL FUND - OVERVIEW OF REVENUE**

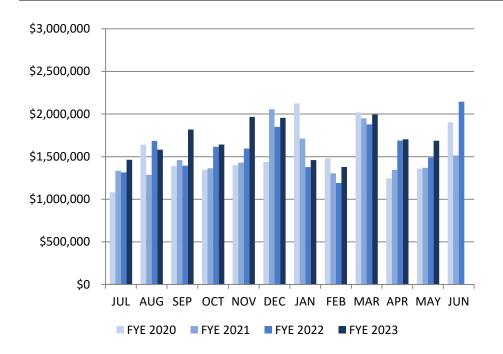


2022	Revenue	2023	Revenue
JUL	\$211,193.39	JUL	\$255,034.15
AUG	\$351,888.16	AUG	\$328,540.23
SEP	\$375,939.44	SEP	\$392,396.09
ОСТ	\$692,168.03	ОСТ	\$857,732.78
NOV	\$1,084,201.27	NOV	\$592,287.57
DEC	\$1,776,673.63	DEC	\$2,027,064.25
JAN	\$6,919,588.66	JAN	\$5,391,747.55
FEB	\$2,666,226.76	FEB	\$4,849,177.62
MAR	\$904,584.86	MAR	\$1,158,431.96
APR	\$2,149,493.80	APR	\$1,314,027.15
MAY	\$1,172,728.76	MAY	\$1,306,390.13
JUN	\$3,277,056.82	JUN	
Year to Date Other Financing Sources	\$700,260.85	Year to Date Other Financing Sources	\$118,845.66
YTD Revenue*	\$22,282,004.43	YTD Revenue*	\$18,591,675.14
% of BUDGET	110%		83%
BUDGET	\$19,561,265.00	BUDGET	\$21,200,964.00
Budgeted Other Financing Sources	\$784,056.00	Other Financing Sources	\$1,137,005.00
TOTAL	\$20,345,321.00	TOTAL	\$22,337.969.00
-	•		·

<sup>\*</sup>YTD Revenue includes other financing sources (Proceeds disposal of assets/Insurance Proceeds/Transfers from Special Revenue)
Other Financing Sources:

Proceeds on Disposals Capital Assets \$ 86,065.86
Insurance Proceeds \$ 32,779.80
Transfer from PW Enterprise Fund \$ 0.00
Year-to-Date Other Financing Sources: \$118,845.66

## **GENERAL FUND - OVERVIEW OF EXPENDITURES**



2022	Expenditures	2023	Expenditures
JUL	\$1,314,397.13	JUL	\$1,289,881.77
AUG	\$1,684,809.07	AUG	\$1,582,620.61
SEP	\$1,393,370.11	SEP	\$1,817,859.46
OCT	\$1,614,995.41	ОСТ	\$1,641,005.50
NOV	\$1,595,685.75	NOV	\$1,954,832.14
DEC	\$1,850,459.73	DEC	\$1,955,773.48
JAN	\$1,377,865.20	JAN	\$1,459,121.30
FEB	\$1,191,227.02	FEB	\$1,379,273.57
MAR	\$1,878,636.01	MAR	\$1,994,200.14
APR	\$1,689,603.76	APR	\$1,704,129.79
MAY	\$1,490,303.24	MAY	\$1,686,313.46
JUN	\$2,145,491.63	JUN	
YTD	\$19,226,844.06	YTD	\$18,465,011.22
% of BUDGET	95%	% of BUDGET	83%
BUDGET	\$20,345,321.00	BUDGET	\$22,337,969.00

General Fund - Fiscal Year Expense Comparison					
	<u>As of May 2023</u>				
FY - 202	FY - 2023	\$ Difference	% Increase/Decrease		
\$17,081,225.51	\$18,465,011.12	\$1,383,785.61	7% Increase		

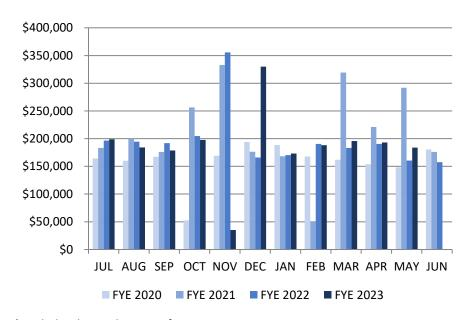
Cash on Hand as of May 31, 2023: \$17,798,792.01

## **GENERAL FUND - OVERVIEW OF DEBT**

GENERAL OBLICATION BONDS	Maturity Date	Original Amount	Remaining Balance (Principal)	Payments Already Made in FYE 2023	Amount Still Due in FYE 2023 (Principal & Interest)
2019 G.O. Bond	4/1/2026	\$772,000	\$451,000.00	\$118,963.18	\$0.00
INSTALLMENT PURCHASE REVENUE BONDS	Maturity Date	Original Amount	Remaining Balance (Principal)	Payments Already Made in FYE 2023	Amount Still Due in FYE 2023 (Principal & Interest)
2021 IPRB	6/30/2042	\$11,300,000.00	\$11,300,000.00	\$799,993.76	\$0.00

2021 IPRB Details	Beginning Balance	Debt Service Payments (Monthly Installment)	Principal/Interest/Construction (Made by US Bank on behalf of City)	Ending Balance
US Bank – Project Fund	\$11,706,969.42		(\$19,269.60) DP3 (\$2,915.75) ColeJenest & Stone \$37,002.10 Interest \$19,067.74 – (Loss)/Gain on investment	\$11,740,853.91

## SEWER FUND - OVERVIEW OF REVENUE<sup>†</sup>



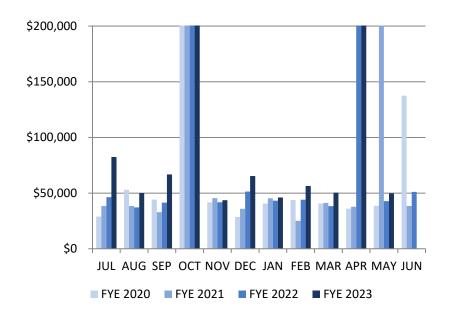
2022	Revenue	2023	Revenue
JUL	\$196,557.98	JUL	\$198,793.41
AUG	\$194,555.97	AUG	\$184,016.63
SEP	\$191,890.84	SEP	\$178,594.97
OCT	\$204,670.79	ОСТ	\$197,643.63
NOV	\$355,574.79	NOV	\$35,289.35*
DEC	\$165,850.50	DEC	\$330,057.34
JAN	\$170,334.61	JAN	\$173,065.25
FEB	\$190,619.53	FEB	\$188,135.16
MAR	\$183,374.59	MAR	\$195,835.85
APR	\$190,400.43	APR	\$193,135.49
MAY	\$160,477.76	MAY	\$183,838.49
JUN	\$157,981.34	JUN	
YTD	\$2,362,289.13	YTD	\$2,058,405.57
% of BUDGET	108%	% of BUDGET	93%
BUDGET	\$2,187,000.00	BUDGET	\$2,215,000.00

<sup>†</sup> Excludes donated sewer infrastructure

Sewer Fund - Fiscal Year Revenue Comparison					
	As of May 2023				
FY - 2022	F <u>Y – 2023</u>	\$ Difference	% Increase/Decrease		
\$2,204,300.56	\$2,058,405.57	\$145,894.99	7% Decrease		

<sup>\*</sup>November revenues were not received until December from Greenville Water

## **SEWER FUND - OVERVIEW OF EXPENDITURES**<sup>‡</sup>



2022	Expenditures	2023	Expenditures
JUL	\$46,266.91	JUL	\$79,199.33
AUG	\$37,094.52	AUG	\$50,138.97
SEP	\$41,519.93	SEP	\$66,756.56
ОСТ	\$211,333.82	ОСТ	\$211,326.04
NOV	\$41,692.54	NOV	\$43,454.90
DEC	\$51,380.84	DEC	\$65,257.17
JAN	\$43,168.15	JAN	\$46,010.90
FEB	\$44,093.02	FEB	\$56,331.03
MAR	\$38,284.75	MAR	\$50,414.15
APR	\$212,747.17	APR	\$214,742.97
MAY	\$42,696.88	MAY	\$49,802.99
JUN	\$51,130.30	JUN	
YTD	\$861,408.83	YTD	\$933,435.01
% of BUDGET	79%	% of BUDGET	81%
BUDGET	\$1,086,740.00	BUDGET	\$1,402,496.00

ASSETS\*
FYE 2023 EQUIPMENT PURCHASES (YTD): \$0.00
FYE 2023 VEHICLE PURCHASES (YTD): \$63,102.00

Cash on Hand as of May 31, 2023: \$4,993,516.50

Sewer Fund - Fiscal Year Expense Comparison					
	4	As of May 2023			
FY - 2022	FY - 2023	\$ Difference	Increase/Decrease		
\$810,278.53	\$933,435.01	\$123,156.48	13% Increase		

## **SEWER FUND - OVERVIEW OF LIABILITIES**

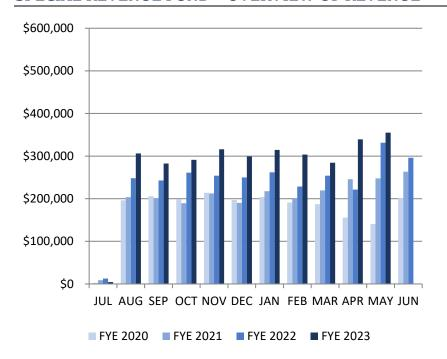
## **LIABILITIES\***

REVENUE BOND*	Maturity Date	Original Amount	Remaining Balance (Principal)	Payments Already Made in FYE 2023	Amount Still Due in FYE 2023 (Principal & Interest)
2016 Revenue Bond	4/1/2037	\$10,270,000.00	\$8,370,000.00	\$745,212.50	\$0.00

2016 Sewer Revenue Bond Details	Beginning Balance	Debt Service Payments (Monthly Installment)	Principal/Interest/Construction (Made by US Bank on behalf of City)	Ending Balance
US Bank – Debt Service Fund	\$70,684.44	\$62,384.38	\$220.06 – Interest	\$133,288.88

<sup>‡</sup> Excludes depreciation expenses\* Not included in expenditure report

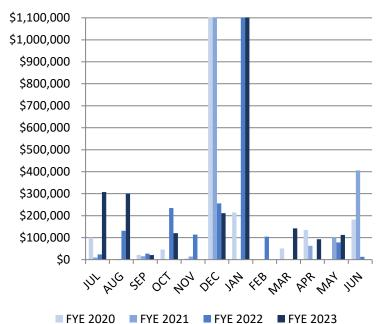
## SPECIAL REVENUE FUND - OVERVIEW OF REVENUE



2022	Revenue	2023	Revenue
JUL	\$12,811.79	JUL	\$4,462.43
AUG	\$248,096.02	AUG	\$306,254.96
SEP	\$242,628.66	SEP	\$282,530.77
ОСТ	\$261,230.38	ОСТ	\$291,035.75
NOV	\$254,084.82	NOV	\$316,078.52
DEC	\$250,090.59	DEC	\$298,964.24
JAN	\$261,911.98	JAN	\$314,641.00
FEB	\$228,550.89	FEB	\$303,524.22
MAR	\$254,113.40	MAR	\$284,583.45
APR	\$221,189.54	APR	\$339,139.84
MAY	\$331,278.83	MAY	\$354,923.23
JUN	\$296,160.73	JUN	
YTD	\$2,862,147.63	YTD	\$3,096,138.41
% of BUDGET	119%	% of BUDGET	100%
BUDGET	\$2,409,909.00	BUDGET	\$3,092,000.00

Special Revenue - Fiscal Year Revenue Comparison						
	<u>As of May 2023</u>					
<u>FY - 2022</u>	FY - 2023	\$ Difference	% Increase/Decrease			
\$2,566,076.19	\$3,096,138.41	\$530,062.22	17% Increase			

## SPECIAL REVENUE FUND - OVERVIEW OF EXPENDITURES<sup>^</sup>



2022	Expend	Transfers	2023	Expend	Transfers
JUL	\$57,038.49	\$0.00	JUL	\$307,526.76	\$0.00
AUG	\$81,809.08	\$49,498.76*	AUG	\$300,545.79	\$0.00
SEP	\$27,093.91	\$0.00	SEP	\$20,608.29	\$0.00
ОСТ	\$83,593.17	\$151,267.00*	ОСТ	\$120,784.88	\$0.00
NOV	\$113,594.76	\$0.00	NOV	-\$3,641.41	\$0.00
DEC	\$13,892.61	\$241,834.55*	DEC	\$211,371.96	\$0.00
JAN	\$1,390,973.12	\$578,728.16*	JAN	\$1,150,919.06	\$0.00
FEB	\$15,707.59	\$88,779.86*	FEB	\$677.59	\$0.00
MAR	\$1,255.21	\$0.00	MAR	\$142,540.82	\$0.00
APR	\$1,597.11	\$0.00	APR	\$92,630.67	\$0.00
MAY	\$780.19	\$77,352.46*	MAY	\$112,137.61	\$0.00
JUN	\$11,156.13	\$1,448.16	JUN		
YTD	\$1,798,491.37	\$1,188,908.95*	YTD	\$2,456,102.02	\$0.00
% of f BUDGET	97%	214%	% of BUDGET	112%	0%
BUDGET	\$1,854,405.00	\$555,504.00	BUDGET	\$2,183,447.00	\$637,005.00

Cash on Hand as of May 31, 2023: \$4,837,226.98

Special Revenue Expenses - Fiscal Year Expense Comparison						
	As of May 2023					
<u>FY – 2022</u>	<u>FY – 2023</u>	\$ Difference	<u>% Increase/Decrease</u>			
\$2,941,539.03	\$2,456,102.02	\$485,437.01	17% Decrease			

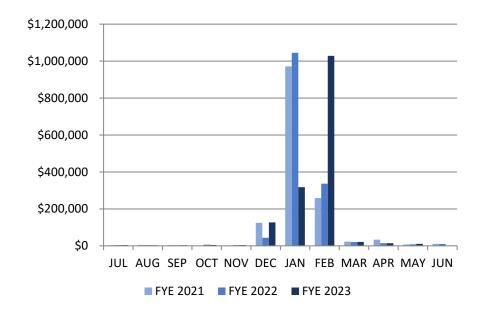
<sup>\*</sup> Includes transfer to the Simpsonville Arts Center for the Resolution #2019-05 (Arts Center Renovations)

## **SPECIAL REVENUE - OVERVIEW OF DEBT**

H&A TAX REVENUE REFUNDING AND IMPROVEMENT BOND	Maturity Date	Original Amount	Remaining Balance (Principal)	Payments Already Made in FYE 2023	Amount Still Due in FYE 2023 (Principal & Interest)
2021 Revenue Bond	6/30/2036	\$14,155,000.00	\$13,225,000.00	\$1,280,350.00	\$0.00

2021 H&A TAX REVENUE BOND Details	Beginning Balance	Debt Service Payments (Monthly Installment)	Principal/Interest/Construction (Made by US Bank on behalf of City)	Ending Balance
US Bank – Interest Account	\$187,876.03	\$46,183.33	\$605.28 – Interest Earned	\$234,664.64
US Bank – Principal Account	\$249,917.83	\$60,416.67	\$806.74 – Interest Earned	\$311,141.24
US Bank – Construction Fund	\$13,268,695.30		(\$3,000.00) Burdette Engineering (\$19,347.25) ColeJenest & Stone \$42,226.18 – Interest Earned \$4,607.77 – (Loss)/Gain on Investment	\$13,293,182.00

## PUBLIC WORKS ENTERPRISE FUND - OVERVIEW OF REVENUE<sup>†</sup>



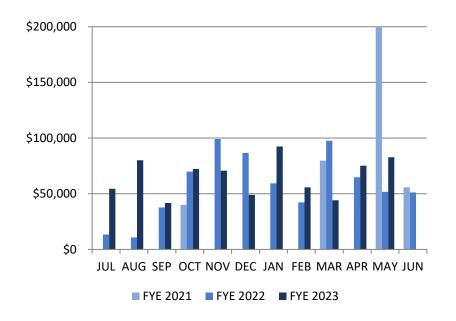
2022	Revenue	2023	Revenue
JUL	\$4,344.55	JUL	\$3,723.47
AUG	\$3,932.26	AUG	\$2,739.71
SEP	\$2,670.86	SEP	\$2,885.04
OCT	\$6,773.11	ОСТ	\$5,021.87
NOV	\$3,605.86	NOV	\$3,798.37
DEC	\$43,490.23	DEC	\$126,878.28
JAN	\$1,045,226.47	JAN	\$317,655.68
FEB	\$336,751.17	FEB	\$1,029,811.47
MAR	\$20,305.01	MAR	\$21,059.81
APR	\$14,067.60	APR	\$14,672.95
MAY	\$8,609.39	MAY	\$11,060.12
JUN	\$9,957.90	JUN	
YTD	\$1,499,734.41	YTD	\$1,539,306.77
% of Budget	106%	% of Budget	104%
Budget	\$1,421.500.00	Budget	\$1,478,500.00

<u>PW Enterprise Fund Revenues - Fiscal Year Expense Comparison</u>
<u>As of May 2023</u>

<u>FY - 2022</u> \$1,489,776.51 <u>FY - 2023</u> \$1,539,306.77 **\$ Difference** \$49,530.26

<u>% Increase/Decrease</u> 3% Increase

#### PUBLIC WORK ENTERPRISE FUND - OVERVIEW OF EXPENDITURES



2022	Expenditures	2023	Expenditures
JUL	\$13,314.08	JUL	\$52,019.62
AUG	\$10,731.88	AUG	\$80,046.86
SEP	\$37,736.42	SEP	\$41,681.12
OCT	\$69,904.28	ОСТ	\$72,274.90
NOV	\$99,188.33	NOV	\$70,453.75
DEC	\$86,713.09	DEC	\$49,034.86
JAN	\$59,375.69	JAN	\$92,427.55
FEB	\$42,299.89	FEB	\$55,754.99
MAR	\$97,589.12	MAR	\$44,069.20
APR	\$64,877.27	APR	\$75,146.79
MAY	\$51,747.12	MAY	\$82,832.65
JUN	\$51,228.20	JUN	
YTD	\$684,705.37	YTD	\$715,742.29
% of Budget	60%	% of Budget	67%
Budget	\$1,148,160.00	Budget	\$1,138,821.00

Cash on Hand as of May 31, 2023: \$1,587,787.11

PW Enterprise Fund Expenses - Fiscal Year Expense Comparison

As of May 2023

<u>FY - 2022</u> \$633,477.17 <u>FY - 2023</u> \$715,742.29 **\$ Difference** \$82,265.12

<u>% Increase/Decrease</u> 8% Increase

Account	Budgeted Expenditures	YTD Expenditures	Encumbrance	Remaining Balance	Percent Remaining
Mayor/Council	\$140,294.00	\$111,698.30	\$0.00	\$28,595.70	20%
Administration					
Administration	\$3,171,118.00	\$2,729,632.09	\$450.00	\$441,035.91	14%
Court	\$288,203.00	\$238,527.56	\$0.00	\$49,675.44	17%
Police					
Police	\$5,883,694.00	\$4,762,254.24	\$82,751.77	\$1,038,688.99	18%
Dispatch	\$688,689.00	\$469,682.26	\$0.00	\$219,006.74	32%
Fire	\$7,416,580.00	\$6,248,641.90	\$2,732.04	\$1,165,206.06	16%
Public Works					
Public Works	\$1,843,921.00	\$1,536,709.38	\$3,146.02	\$304,064.60	16%
Sewer	\$1,402,496.00	\$933,435.01	\$11,000.00	\$208,060.99	18%
Garage	\$310,309.00	\$245,781.12	\$0.00	\$64,527.88	21%
Recreation					
Recreation	\$1,565,088.00	\$1,237,336.60	\$15,010.00	\$312,740.40	20%
Heritage Park	\$980,055.00	\$840,482.89	\$40,230.35	\$99,341.76	10%
Amphitheater	\$50,017.00	\$44,264.88	\$0.00	\$5,752.12	12%
Special Revenue	\$2,820,452.00	\$2,456,102.02	\$0.00	\$364,349.98	13%
PW Enterprise Fund	\$1,388,821.00	\$715,742.29	\$0.00	\$356,498.71	33%

Department	Purchase Order Number	Purchase Order Date	Vendor	Description	Purchase Order Total	Status
Fire Department	1000087	07/01/2022	Firehouse Innovations Corp	Forceable Entry Door	\$8,273.30	Complete
Police Department	<del>1000088</del>	<del>07/06/2022</del>	Santee Automotive	8 – 2022 Ford Interceptors AWD	<del>\$283,864.00</del>	Canceled
Fire Department	1000089	07/11/2022	Safe Industries	Ready Rack Gear Storage	\$3,445.00	Complete
Fire Department	1000090	07/11/2022	Safe Industries	MSA Lunar Thermal Imaging Camera	\$6,090.76	Complete
Fire Department	1000091	07/11/2022	Safe Industries	Akron Revolution Piston Intake	\$5,469.90	Complete
Public Works	1000092	07/15/2022	Hills Machinery Company	Blue Diamond Pick-up Broom	\$14,802.90	Open
Police Department	1000093	07/15/2022	Eagle Carports	24 x 60 Garage w/Roll Up Doors	\$19,231.48	Complete
Fire Department	1000094	07/18/2022	OSi Federal Technology	DT Research Rugged Tablet	\$2,739.95	Complete
Public Works/Admin	1000095	07/18/2022	Esri	ARC GIS Maintenance/License	\$3,800.00	Complete
Public Works	1000096	07/18/2022	Carolina Industrial Equipment	Leaf Truck	\$248,675.00	Complete
Parks & Recreation	1000097	07/19/2022	Gameon	Football Jersey	\$6,908.82	Complete
Police Department	<del>1000098</del>	<del>07/26/2022</del>	West Chatham Warning	Patrol Vehicle Upfit	\$ <del>81,315.33</del>	Canceled
Parks & Recreation	1000099	07/27/2022	Piedmont Door Solutions	Automatic Door-Senior Center	\$27,815.03	Complete
Fire Department	1000100	08/03/2022	NetZero	Upper Room UVGI Units	\$10,403.90	Complete
Parks & Recreation	1000101	08/01/2022	Focused Technology	Outdoor Movie System	\$14,999.00	Complete
Parks & Recreation	1000102	08/08/2022	NetZero	UVGI Units	\$7,105.50	Complete
Parks & Recreation	1000103	08/09/2022	Mastercraft Renovation Sys.	Retractable Bleacher System	\$26,308.00	Complete
Parks & Recreation	1000104	08/16/2022	Virco	Stackable Chairs	\$5,348.76	Complete
Fire Department	1000105	08/16/2022	Safe Industries	Globe Jacket/Pants	\$24,539.00	Complete
Fire Department	1000106	08/15/2022	Carolina Granite	Replacement Counter Top	\$4,234.70	Complete
Parks & Recreation	1000107	08/17/2022	Gameon	Baseball/Softball Jerseys	\$16,066.34	Complete
Parks & Recreation	1000108	08/17/2022	Gameon	Custom Printed Cap	\$11,501.00	Complete
Parks & Recreation	1000109	08/17/2022	Gameon	Cheer Uniforms	\$14,127.68	Complete
Public Works	1000110	08/23/2022	Schaefer Systems	Black Garbage Cans	\$50,165.09	Complete
Parks & Recreation	1000111	08/19/2022	Capital One	Flag Football Set	\$8,880.00	Complete
Fire Department	1000112	08/29/2022	West Chatham Warning	Lights & Lettering	\$3,875.61	Complete
Public Works	1000113	09/06/2022	Border State	Lanterns – Column Signs	\$6,678.00	Complete
Public Works	1000114	09/06/2022	Cartegraph System	SolutionServices—ComputerSoftware	\$36,756.72	Open
Fire Department	1000115	09/12/2022	Lynnstar Construction	Replace Parking Lot – Station 4	\$146,000.00	Complete
Public Works	1000116	09/14/2022	Firmin Ford	2022 Ford F250XL	\$63,525.00	Complete

Department	Purchase Order Number	Purchase Order Date	Vendor	Description	Purchase Order Total	Status
Police Department	1000117	09/15/2022	Santee Automotive	6 – 2022 Ford Police Interceptor	\$212,898.00	Complete
Police Department	1000118	09/15/2022	West Chatham Warning	6 - Patrol Vehicle Upfit	\$64,683.74	Open
Fire Department	1000119	09/23/2022	Safe Industries	Uniforms – Shirts	\$2,957.40	Complete
Fire Department	1000120	09/23/2022	Safe Industries	Uniforms – Pants	\$10,865.53	Complete
Fire Department	1000121	09/23/2022	Safe Industries	Uniforms – Polo	\$3,488.30	Complete
Public Works	<del>1000122</del>	<del>09/26/2022</del>	Cooper Motor	<del>2023 Dodge Ram</del>	<del>\$74,889.00</del>	Canceled
Public Works	1000123	09/28/2022	Amick Equipment	Petersen TL-3 Grapple Truck	\$192,988.80	Complete
Parks & Recereation	1000124	10/03/2022	Hills Machinery Company	Hudson 7 Ton Trailer	\$10,796.10	Open
Police Department	1000125	10/07/2022	Axon Enterprises	Blackhawk X26P (SRO Grant)	\$2,969.08	Complete
Police Department	1000126	10/07/2022	Motorola Solutions	Motorola Radio APX6500 (SRO Grant)	\$22,757.19	Open
Police Department	1000127	10/07/2022	Santee Automotive	2022 Ford Police (SRO Grant)	\$70,966.00	Complete
Police Department	1000128	10/11/2022	Utility Associates	Utility Bodyworn Camera	\$160,020.00	Complete
Parks & Recreation	1000129	10/17/2022	BMG Flooring	Hallway Carpet	\$6,865.42	Complete
Police Department	1000130	10/18/2022	SC Dept of Juvenile Justice	Juvenile Housing	\$10,000.00	Open
Fire Department	1000131	10/18/2022	Kimball Communications	800 MHZ's Radios	\$9,860.69	Complete
Administration	1000132	10/18/2022	Vic Bailey Ford	2022 Ford Ranger	\$23,653.00	Open
Police Department	1000133	11/14/2022	Craig's Firearm Supply	Glock Model 21 (Grant)	\$1,013.04	Complete
Police Department	1000134	11/14/2022	Craig's Firearm Supply	Glock Model 21	\$2,532.60	Complete
Police Department	1000135	11/16/2022	Lawmen's Distribution	Smith & Wesson Model 642	\$2,331.21	Complete
Police Department	1000136	11/16/2022	Lawmen's Distribution	Smith & Wesson Model 642 (Grant)	\$939.45	Complete
Police Department	1000137	11/16/2022	Pilgrim and Sons Concrete	24 x 60 Concrete Pad	\$12,571.60	Complete
Parks & Recreation	1000138	11/22/2022	Bailey Heating & Control Serv.	12.5 HVAC Gas Unit	\$24,750.00	Complete
Police Department	1000139	11/22/2022	Motorola Solutions	Mobile Radio APX6500	\$23,564.06	Open
Parks & Recreation	1000140	11/22/2022	Gameon	Youth/Adult Caps	\$14,606.80	Complete
Parks & Recreation	1000141	12/05/2022	J Callahan Construction	CCNB ADA Compliance	\$375,000.00	Complete
Parks & Recreation	1000142	12/09/2022	Deere & Company	John Deere Gator XUV835E	\$31,178.18	Open
Fire Department	1000143	12/14/2022	US Patriot / Galls	Body Armor (Replacement)	\$6,154.73	Complete
Parks & Recreation	1000144	12/21/2022	Gameon	Basketballs Jersey (Reversable)	\$5,289.40	Complete
Fire Department	1000145	01/10/2023	Wally's Fire & Safety Equip.	Wall Mounted Gear Rack	\$3,994.08	Complete
Police Department	1000146	01/10/2023	Motorola Solutions	Motorola APX Consolette	\$9,408.25	Complete

Department	Purchase Order Number	Purchase Order Date	Vendor	Description	Purchase Order Total	Status
Police Department	1000147	01/17/2023	Ridgeline Technology	Panasonic 55 Toughbook	\$14,052.95	Complete
Police Department	1000148	01/18/2023	Gosling Electrical Services	Electrical for Building at HP	\$7,208.00	Complete
Public Works	1000149	02/14/2023	Benson Ford Mercury	2022 Ford F250 XL 4x4	\$63,102.00	Complete
Police Department	1000150	02/20/2023	Craig's Firearm Supply	Glock 30 Gen 4 – 45 cal	\$1,519.56	Complete
Park & Recreation	1000151	03/10/2023	Palmetto Flooring Gallery	Sand/Finish Woodside Gym Floors	\$15,010.00	Open
Parks & Recreation	1000152	03/15/2023	Capital One Card Services	Volleyball Jersey's	\$3,218.16	Complete
Parks & Recreation	1000153	03/15/2023	Capital One Card Services	Flag Football Sets	\$9,120.00	Complete
Fire Department	1000154	03/16/2023	Newton's Fire & Safety Equip.	Helmets	\$7,870.50	Complete
Parks & Recreation	1000155	03/21/2023	Gameon	Baseball/Softball Jerseys	\$17,881.97	Complete
Public Works	1000156	03/28/2023	Herc Rentals	Roller – Ride on Smooth	\$7,164.70	Open
Administration	1000157	04/10/2023	Apollo Sign and Light	Removal of Sign	\$2,640.00	Complete
Public Works-Sewer	1000158	04/17/2023	Capital Ford of Charlotte	2022 Ford F250 XL	\$64,169.00	Complete
Public Works	1000159	04/17/2023	Capital Ford of Charlotte	2023 Ford F750	\$108,720.00	Complete
Fire Department	1000160	04/20/2023	Kimball Communication	Mobile 800MHz Radio	\$2,732.04	Open
Fire Department	1000161	04/24/2023	Nafeco, Inc	5" Key Fire Hose	\$9,540.00	Open
Police Department	1000162	04/24/2023	Triton 6	Remote Restraint Device	\$8,488.75	Open
Police Department	1000163	04/28/2023	West Chatham Warning	SRO Grant Vehicle Upfit	\$16,790.59	Complete
Public Works	1000164	05/03/2023	B C Cannon Co., Inc	Wanco 15 Lamp Arrow Board	\$5,247.00	Complete